## **SERVICE DELIVERY PLAN 2016-17:**

**December to March 2017** 

### INDEX

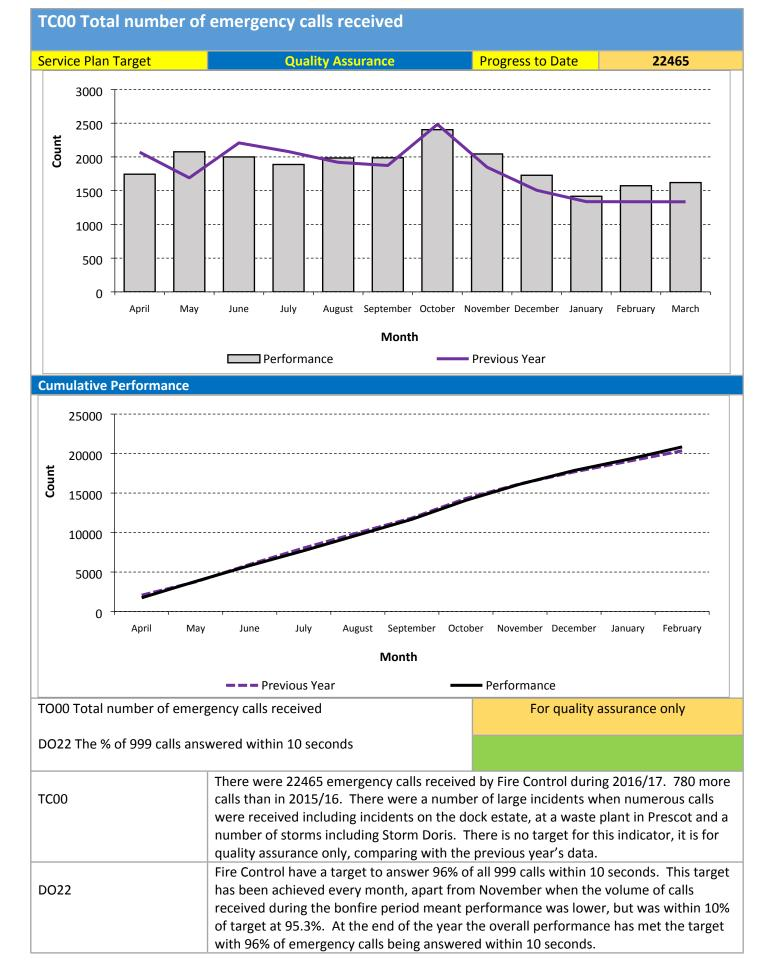
Total emergency calls	
Total incidents	
Total fires	
Primary fires	
Secondary fires	
Special Services	
False Alarms	
Attendance standard	
Sickness Absence	
Carbon output	

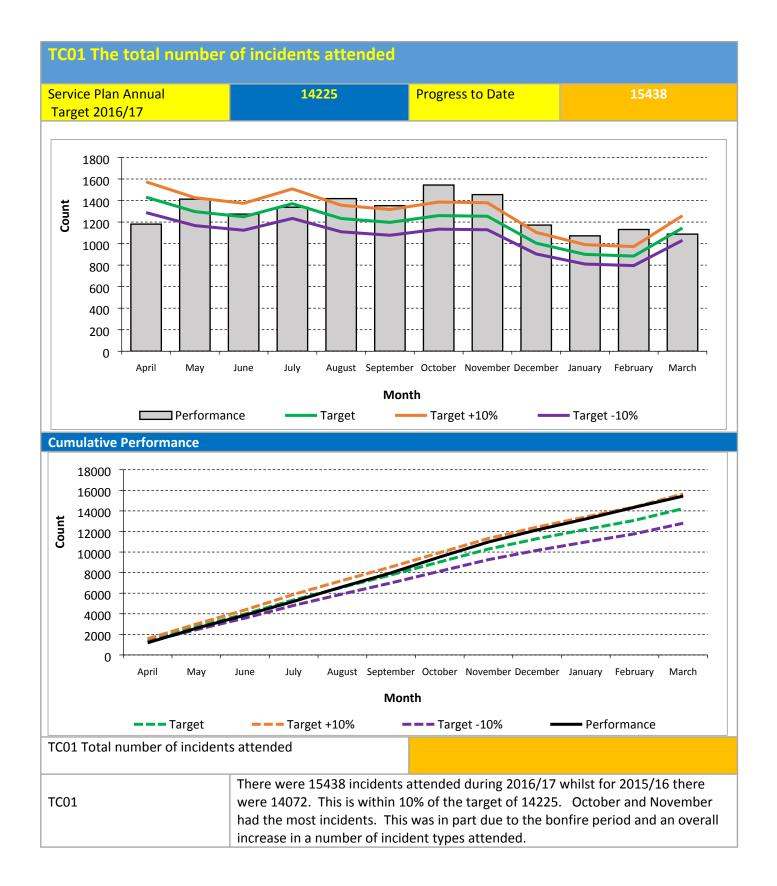
#### **Objective:**

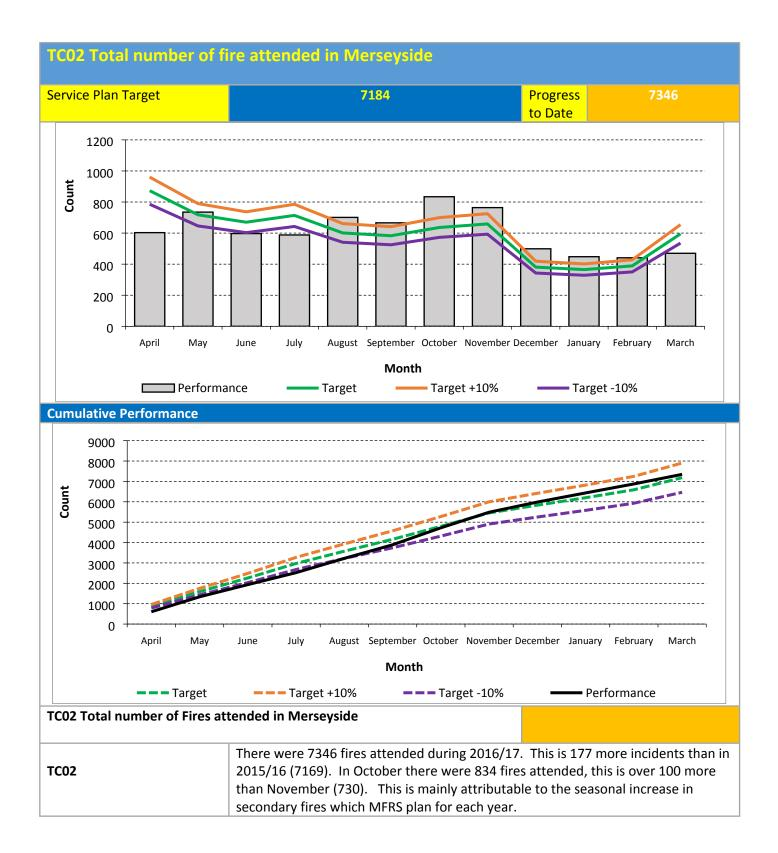
Good performance is reflected on the top bar of each indicator graph. We use Red, Amber, and Green to indicate how each indicator is performing. Amber reflects an indicator is within 10% of target.

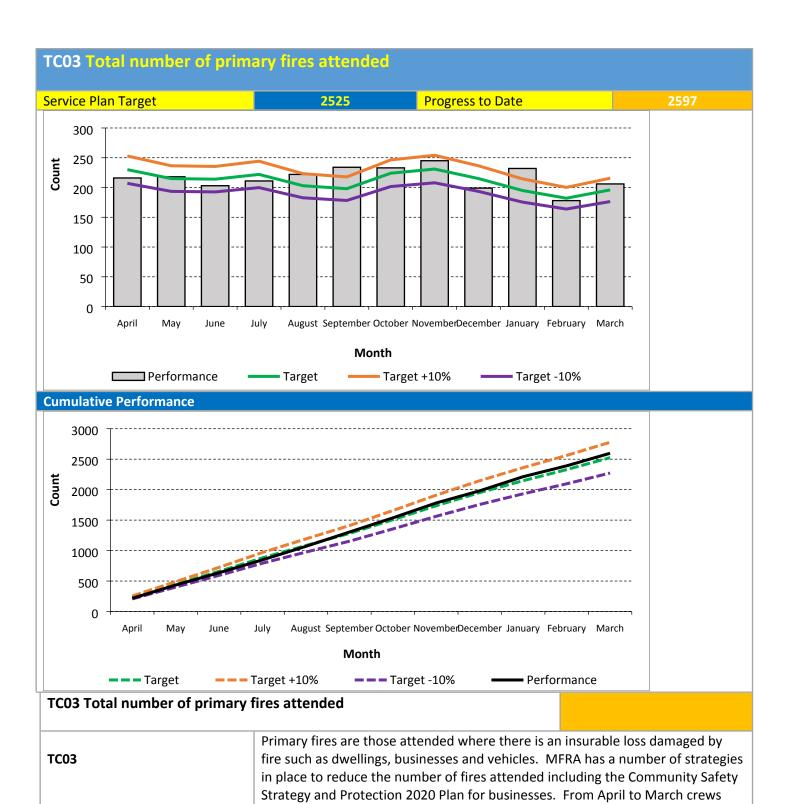


#### **BENCHMARK INDICATORS**









more detail can be found on the next few pages.

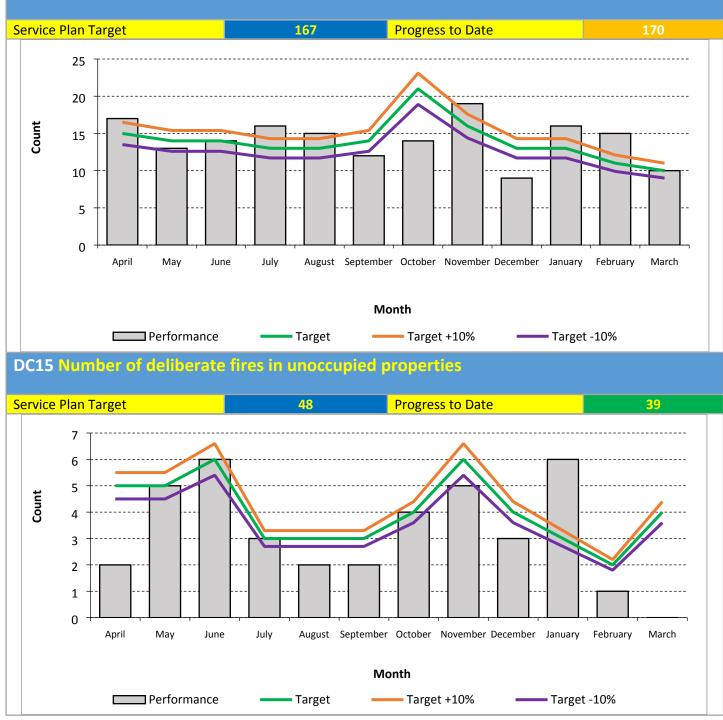
cumulative target (2525).

attended 2597 incidents, 21 less than in 2015/16 (2618) and within 10% of the

A number of performance indicators illustrate the types of fires we attend and

	accidental dwelling fires fatalities in accidental dwelling fires
	injuries in accidental dwelling fires
	deliberate dwelling fires in occupied properties
DC15 Number of a	deliberate dwelling fires in unoccupied properties
DC16 Number of	deaths occurring in deliberate dwelling fires
DC17 Number of	injuries occurring in deliberate dwelling fires
	COMMENTARY:
DC11	991 accidental dwelling fires have been attended by crews during 2016/17. This is 95 less tha last year. Accidental kitchen fires in dwellings owned by Registered Social Landlords ar monitored and with 166 incidents in 16/17 this was 41 less than 2015/16.
DC12	Sadly there have been 7 fatalities in accidental dwelling fires compared to 16 fatalities durin 2015/16. Five of the 7 were people over 70 years of age, in 2 incidents (resulting in fatalities) the cause of ignition was given as electrical fires, 2 involved a dropped cigarette an 2 incidents were late fire calls.
DC13	There were 93 injuries in accidental dwelling fires for this period. This is 19 less than 2015/1 (112) and 25 under target (118).
DC14	The number of deliberate dwelling fires in occupied properties (170) was within 10% of th annual target (167). Fires of this type are usually a criminal act and MFRA works closely wit partner agencies to prevent and reduce this type of incident.
DC15	Deliberate dwelling fires in unoccupied properties (39) were below the annual target (48) an 9 fewer than 2015/16.
DC16	There have been no deaths in deliberate dwelling fires and there were 19 injuries, which is fewer than the cumulative target (23).
DC11 Number of	accidental fires in dwellings
Service Plan Target	1072 Progress to Date 991
140 120 ±100 0 80 60 40 20	

Month
Performance — Target — Target +10% — Target -10%

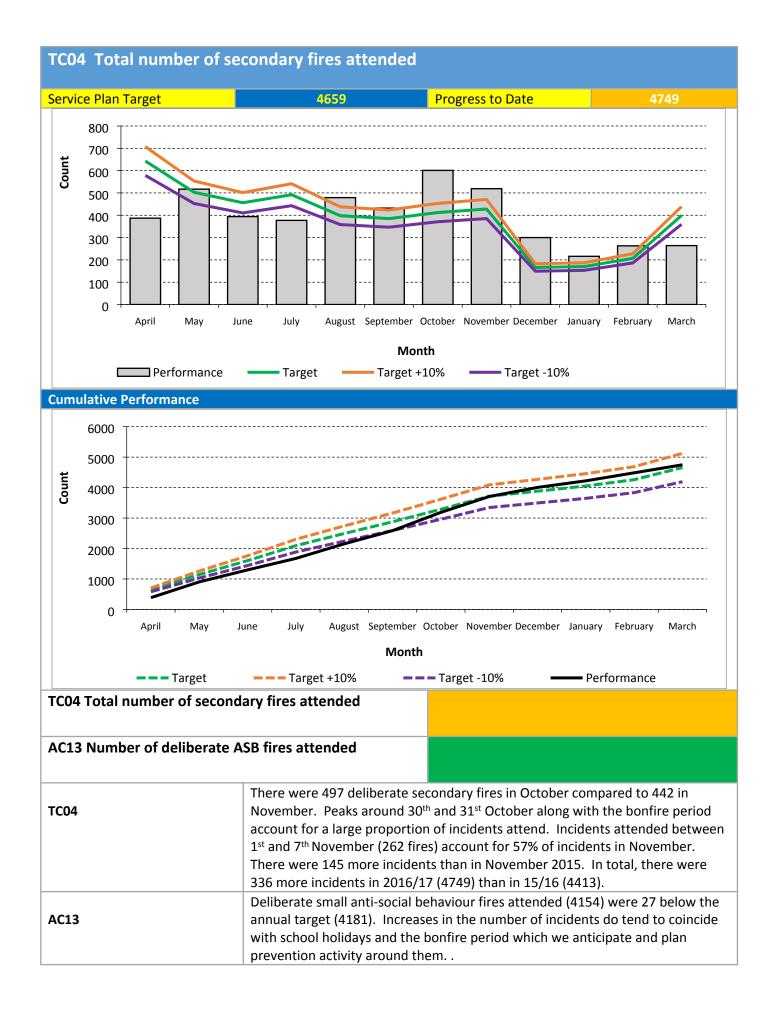


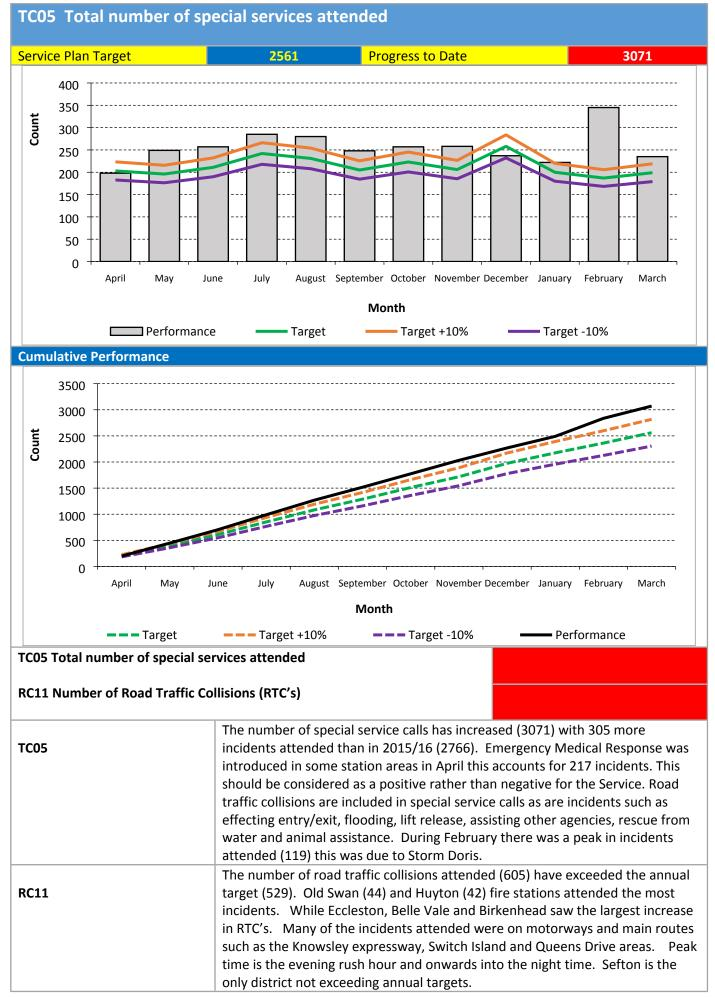
## DC14 Number of deliberate dwelling fires in occupied properties

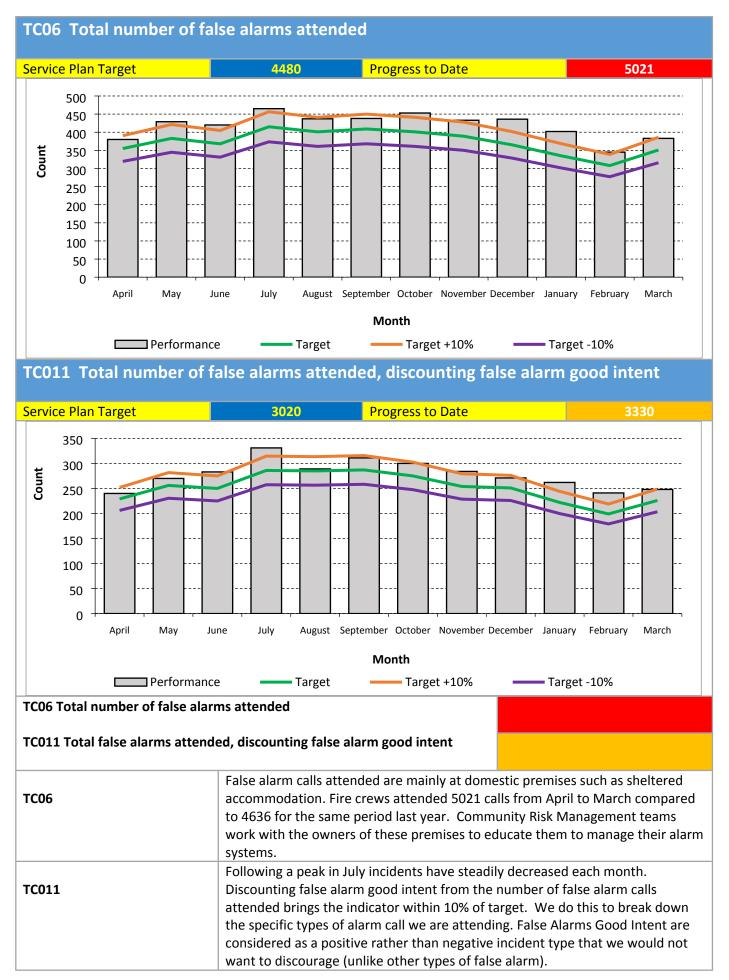
Home Fire Safety Checks (HFSC's)								
	Dec	Jan	Feb	Mar	TOTAL			
Completed by Stations	3777	4068	3919	4642	49606			
Completed by stations, prevention staff and CRIS	4331	4795	4620	5482	60386			

Operational fire crews are expected to focus on status reports to select which addresses to deliver HFSC's to. These reports identify properties where residents are over 65 and as such considered at greater risk of fire. 61.3% of HFSC's in 2016/17 were delivered to homes identified from status reports (i.e. to homes where at least one resident was over 65). As crews also run regular local campaigns (for example when there has been a fatality in the area) several HFSCs are delivered to homes that do not appear on the status reports.

During 2016/17 operational fire crews have delivered 49606 HFSC's, compared to 35031 in 2015/16. Overall during 2016/17 60386 HFSC's were carried out by FRS fire crews, prevention staff and Community Risk Intervention Services (CRIS) (which ceased operations in December 2016).







# TR08 Attendance standard – the first attendance of an appliance at all life risk incidents in 10 minutes

